

# **Digital Learning Pulse Survey: Pandemic-Era Report Card**

## Students, Faculty and Administrators Reflect **Upon the Academic Year**

This survey of higher education students, faculty and administrators was underwritten by Cengage. It was conducted between March 30 and April 12 by Bay View Analytics in partnership with four leading online learning organizations.









**Respondents:** 







## **Grade Fall and Spring Semesters** Faced with enormous challenges from the pandemic, this past academic year has been

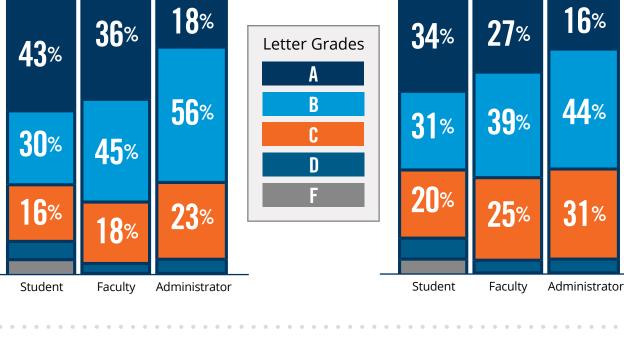
Students, Faculty and Administrators

difficult for higher ed students, faculty and administrators alike. Everything considered, the majority still give the fall and spring semesters a decent grade—with students handing out more "A's" than their instructors and administrators.



Fall 2020: How well did courses

meet educational needs?



### **25**% 43%

Feelings of stress

Internet connectivity

(e.g., WIFI)

= More optimistic

5

Spring 2021: How well did

courses meet educational needs?



Feelings of stress

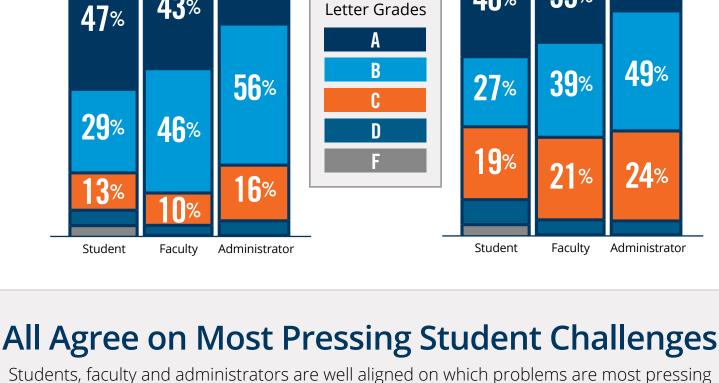
Having a suitable workplace to do

coursework

= More pessimistic

Spring 2021: How well were faculty engaged with students?

Fall 2020: How well were faculty engaged with students?



### Rank **Faculty Administrators Students**

Feelings of stress

Internet connectivity

(e.g., WIFI)

for students, although there is a distinct difference in how each group ranks "support from my academic institution."

2 Level of motivation Level of motivation Level of motivation 3 Having time to do coursework Having time to do coursework Having time to do coursework Internet connectivity Support from my academic Having a suitable workplace to 4 institution do coursework (e.g., WIFI)

6	Having a suitable workplace to do coursework	Support from my academic institution	Access to a learning device (laptop, home computer, tablet)
7	Access to a learning device (laptop, home computer, tablet)	Access to a learning device (laptop, home computer, tablet)	Support from my academic institution
Stuc	lents Show C	ntimism Am	idst Adversity
		•	idst Adversity
Studen		nges in their attitudes abo	out their academic program
Studen elem brou	ts report considerable cha	nges in their attitudes abo pandemic. Despite the majority of students are	out their academic program any shifts and challenges e feeling more optimistic

## In what ways have your attitudes about your academic program changed since prior to the pandemic?

= No change

**57%** 

improved considerably now versus pre-pandemic.

57%	27%	16%
<b>52</b> %	35%	13%
48%	40%	13%
47%	35%	17%
	<b>52</b> % <b>48</b> %	52% 35% 48% 40%

# **Looking Ahead to Post-Pandemic**

**Teaching and Learning** For post-pandemic learning, feelings on fully remote instruction remain split. But one thing students, faculty and administrators can all agree on for the future of higher education—the use of more digital course materials and technology in the classroom.

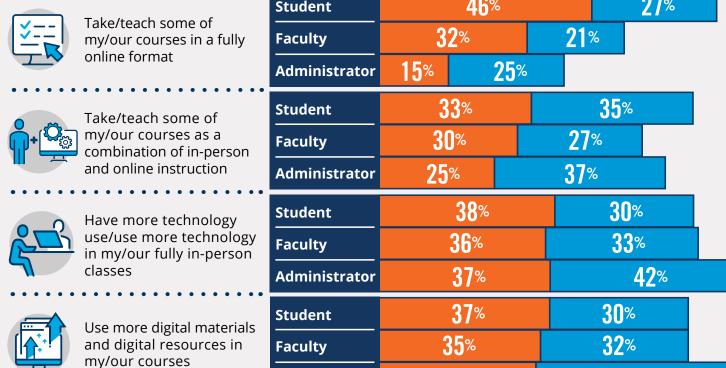
Looking Ahead to Teaching and Learning Post-Pandemic

= Strongly agree



= Somewhat agree

34%



**Administrator** 

46%